SAMRIDDHI Volume 14, Special Issue 1, 2022

Spatial and Sentimental Analysis for Trending Information Technology

Print ISSN: 2229-7111

Sagar R. Pradhan^{1*}, Abhay R. Kasetwar², Sanjay L. Badjate³

- 1* Department of Electronics and Telecommunication Engineering, S. B. Jain Institute of Technology, Management and Research, Nagpur, India; e-mail: sp8728@outlook.com.
- Department of Electronics and Telecommunication Engineering, S. B. Jain Institute of Technology, Management and Research, Nagpur, India.
- Department of Electronics and Telecommunication Engineering, S. B. Jain Institute of Technology, Management and Research, Nagpur, India.

ABSTRACT

The users are using Twitter to articulate their opinion. Testimony states that twitter has more than 32.1 crore monthly active user with 10 crore users posting 35 crore of tweets on daily basis. Hence micro-blogging web-sites are a rich originator of data for spatial mining. We performed analysis on trending IT technology. The studies will try to beautify an analytical framework to remove and visualize established and free twitter facts. The projected background contains actual time facts consumption, incessant processing, and facts prophecy factors with Apache-Flume and Spark.

Keywords: Apache-Flume, Big data, Information Technology, Spark, Structured data & Unstructured data.

SAMRIDDHI: A Journal of Physical Sciences, Engineering and Technology, (2022); DOI: 10.18090/samriddhi.v14spli01.18

Introduction

he boom of massive records has reached to an excessive degree. In the miles it is expected that the extent of records will attain forty five trillion Gigabytes till 2020. All the status updates, images, videos hobby and region posted via customers on their social community incorporate beneficial facts approximately their demographics, views, likes, dislikes, and many others. Organizations are inculcating this statistics for analyzing to get an aggressive edge [1-3]. Spatial reading has been studied properly and all unique issue technique has been discussed. This research article is completely centered on twitter data analysis. A number of the applications of the actual-time information analytics are surveillance, surroundings, health care, enterprise intelligence, Advertising, visualization, cyber protection, and social media [4-9]. This paper provides actual time Statistics framework for studying twitter information.

RELATED WORK

The schema is designed to extract, filter out and analyze streaming statistics and provide us views about the current technology is trending in India. The graphic representation involve of subsequent steps

Corresponding Author: Sagar R. Pradhan, Department of Electronics and Telecommunication Engineering, S. B. Jain Institute of Technology, Management and Research, Nagpur, India; e-mail: sp8728@outlook.com. **How to cite this article:** Pradhan, S.R., Kasetwar, A.R.,

Online ISSN: 2454-5767

Badjate, S.L. (2022). Spatial and Sentimental Analysis for Trending Information Technology.

SAMRIDDHI: A Journal of Physical Sciences, Engineering and Technology, Volume 14, Special Issue (1), 93-.98.

Source of support : Nil Conflict of interest : None

i.e. statistics ingestion, stream processing and facts visualization. Statistics ingestion is executed via Apache-Flume, a powerful tool to collect, combination and circulate large wide variety of log data. Apachep-Spark is used to become entry to facts, clear out the facts and then examine the statistics by way of spark streaming. This permits no longer simplest preferred processing responsibilities however more complicated and excessive degree information analytics algorithms. The case have a look in this investigation targets to illustrate the electricity and the importance of actual-time material analytics on social media flowing evidence. The social media records consists of many

©The Author(s). 2022 Open Access This article is distributed under the term of the Creative Commons Attribution 4.0 International License (http://creativecommons.org/licenses/by/4.0/), which permits unrestricted use, distribution, and non-commercial reproduction in any medium, provided you give appropriate credit to the original author(s) and the source, provide a link to the Creative Commons license, and indicate if change were made. The Creative Commons Public Domain Dedication waiver (http://creativecommons.org/publicdomain/zero/1.0) applies to the data made available in this article, unless otherwise stated.

unique information sorts which includes text-messages, photographs and tapes which may be extracted in very massive quantity each 2d. It requires a correct outline which does now not depend upon keeping the information on difficult disk however this can method the information in reminiscence at some stage in the appearance. Handling social media records, along with many distinctive information sorts along with textual content messages, pictures, and movies which can be arriving in a big volume in each 2d, wishes a proper framework which does now not rely upon storing records on hard disks and can method records in memory, because it arrives. Reading columns on websites such as Facebook as well as Twitter may show pretty beneficial for sketch the conclusions and building estimates approximately sports that arise in particular areas of the arena at positive instances. The utilization of actual time records on huge social media [1-3].

METHODOLOGY

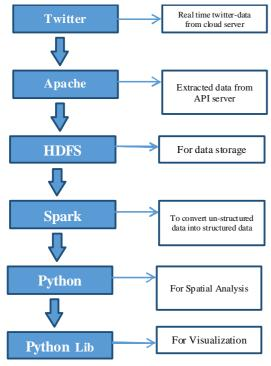


Figure 1: Block diagram of scheme

Apache-Flume

Apache-Flume is a prorated, constant, and possible device for effective assembling, aggregating and propelling massive number of facts from various factors to a centralized statistics keep. Apache-Flume become first delivered via cloudera's CDH3 distribution in 2011. In June 2011 Apache-Flume took all the

manipulate from cloudera. Flume isn't only limited to facts series but the foundation of the information can be modified. Flume can be used to eject big percentages of data which isn't always restrained to network site visitors but social platform obtained records, e-mail and a large quantity of feasible resources as depicted in figure 1 and 2.

HDFS

Apache-Flume stores the facts in to any of the server such as H-Base/ HDFS. Whilst the fee of incoming data overstep the fee at which records may be penned to the vacation spot, Flume behave as a mediator among statistics originator and the centralized data storage unit and offer a Flume presents the characteristic of contextual directing. The communications in 'Flume' are channel-based totally where one sender and one addressee are sustained for every message. Flume is likewise used to import big density of event information generated by means of social media web sites [4]

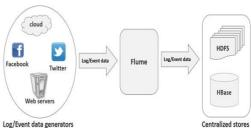


Figure 2: Architecture of Apache-Flume

Apache-Spark

Apache-Spark is an open supply which endow with flexible in reminiscence information-processing that permits batch, actual time, and improvement investigation at the Hadoop platform. Apache-Spark is fine located to replace Map lessen as the nonpayment facts handling machine for Hadoop.

Visualization via Seaborn and Google Map

Facts supplied in the form of snap shots can be analyzed higher than information offered in words. Seaborn is a Python data visualization library. It provides an excessive-degree interface for drawing and edifying arithmetical snap shots. Google Maps is a network plotting ability equipped over Google. It bids satellite imagery, airborne photography, avenue maps, 360° collaborating panoramic views of streets (road View), real-time transportation positions etc. A primary a part of exploratory information evaluation or EDA is records visualization [3].

IMPLEMENTATION

Twitter-facts set

Sentiment analysis is the procedure of the usage of text evaluation to research diverse assets of records for opinions. Politicians use sentiment evaluation to apprehend how the humans sense approximately themselves and their guidelines. Twitter, a popular micro-running a blog web site, has a collective wide variety of API-s that permits us to get the tweets and can control the tweets. On this technique, we are assigned a key and a mystery mark that our presentation practices to authenticate on our behalf. Once the software is authenticated, and we can then use the Twitter APIs to fetch tweets [4].

Hadoop Disseminated File Scheme

The twitter case gets matched with HDFS by knowledge

Figure 3: Apache-Flume Configuration

Once the management is well-known then the records will get extracted by the knowledge:

```
Hadoop fs -tail -f
he's://192.168.1.165:9000/user/flume/ml/Flume
Data.1566630530530587.tmp
```

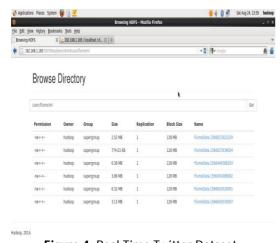


Figure 4: Real Time Twitter Dataset

Apache-Spark

A private tweet involves of one hundred fifty fields on which search can be achieved. Apache-Spark-helps to convert unstructured data into structured data [9].



Figure 5: Apache-Spark data

The above figure 5 shows the clean facts after the free copied statistics from twitter. It includes Id's, textual content, metropolis, latitude and longitude for spatial estimate.

RESULT

From figure 3 and 4 the Predictive analysis inveterate the result of which expertise is trending wherein city across India. It is approximately that specialize in which generation is trending and construct their techniques primarily based at the actual public sentiment. We have performed analysis on five IT technology [7]. The purpose of these research is to analyze on particular aspect i.e.

- 1. Scope of technology in Indian cites.
- 2. Technology trending in particular Indian city.
- 3. Cities contributing to different hiring are in IT industries.
- 4. Future planning for finding jobs according to the area of work in IT domain.
- 5. IT professionals seem a promising Future.

Artificial Intelligence

Artificial Intelligence denotes back to the replication of human Intelligence in machineries which might be planned to reflect like people and satirist their moves. The ultimate characteristic of artificial intelligence is its capability to vindicate and take actions that have the pre-eminent chance of attaining a precise goal [3].

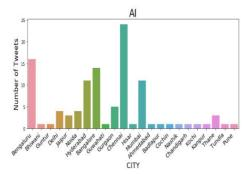


Figure 6: Predictive analytics of Artificial Intelligence

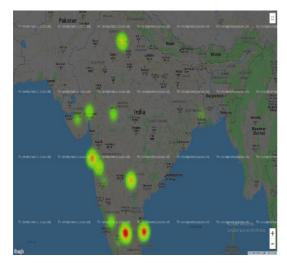


Figure 7: Heat map of trending of Artificial Intelligence across India

Figure 6 and 7 describe that the artificial intelligence is most trending in Chennai followed by Bangalore, Hyderabad, Mumbai, Gurgaon, Delhi, Jaipur, Noida, Thane, Bhiwani, Guntur, Guwahati, Hissar, Ahmedabad, Badlapur, Cochin, Nashik, Chandigarh, Kochi, Kanpur, Pune and Tundle.

Handoop

'Hadoop' is an open-source software outline for stowing facts and seriatim applications on collections of commodity. It provides enormous to wage for any kind of information, big processing power and the capacity to knob without a doubt infinite parallel obligations or jobs.

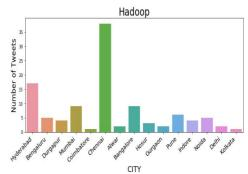


Figure 8: Predictive analytics of HADOOP data.

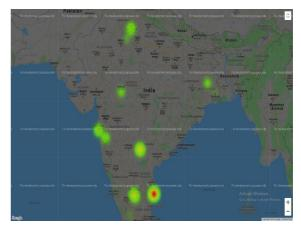


Figure 9: Heat map of trending of HADOOP across India

Hadoop is most trending in Chennai followed by Hyderabad, Mumbai, Bangalore, Bengaluru, Noida, Durgapur, Indore, Hosur, Alwar, Gurgaon, Delhi, Coimbatore and Kolkata as depicted in figure 8 and 9.

Machine Learning

Machine learning is the science of attaining computers to performance without being unequivocally programmed [5]. Machine learning is so ubiquitous today that you undoubtedly use it tons of periods a day lacking expressive it. Many canvassers also think it is the prominent method to make change to human-level AI.

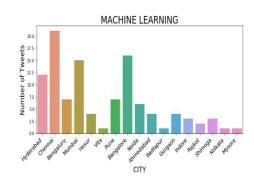


Figure 10: Predictive analytics of MACHNE LEARING data

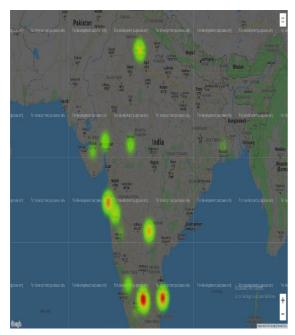


Figure 11: Heat map of trending of Machine Learning across India.

Machine Learning is most trending in Chennai followed by Bangalore, Mumbai, Hyderabad, Pune, Bangaluru, Noida, Hosur, Ahmedabad, Gurgaon, Indore, Shimoga, Rajkot, Vita, Badlapur, Kolkata and Mysore as shown in figure 10 and 11.

Python

Python is vigorously typed and trash collected. It supports numerous programming fashions, inclusive of procedural, object-orientated, and purposeful programming. Its language paradigms and objectoriented method goal to assist programmers transcribe clear, logical code for small and large-scale tasks [6].

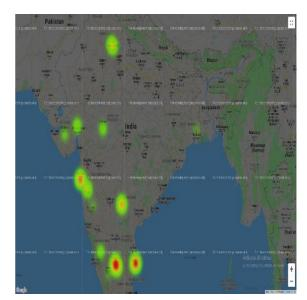


Figure 13: Heat map of trending of Python across India

Python is most trending in Bengaluru followed by Chennai, Mumbai, Pune, Bhopal, Hyderabad, Vijayawada, Bangalore, Kolkata, Noida, Gurgaon, Gandhi Nagar, Sri Nagar, Allahabad, Jam Nagar and Delhi as shown in figure 12 and 13.

Cloud Computng

The goal of cloud-calculating is to allow handlers to take benefit from all of persons stuff, without the vital for profound gen approximately or proficiency with every one in every of them. The cloud goals to reduce expenses, and blessings the customer's emphasis on their middle commercial rather than being obstructed via IT boundaries. The principle permitting generation for cloud-computing is virtualization.

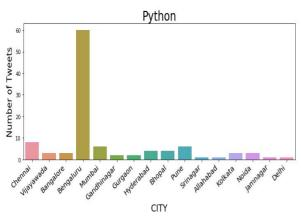


Figure 12: Predictive analytics of Python data.

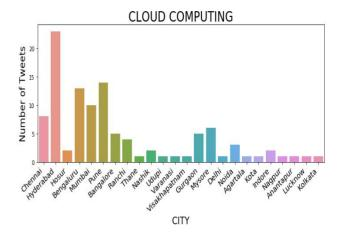


Figure 14: Predictive analytics of Cloud Computing data.

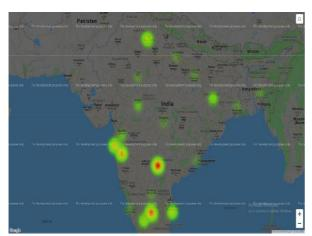


Figure 15: Heat map of trending of Cloud Computing across India

Cloud computing is most trending in Hyderabad followed by Pune, Bengaluru, Mumbai, Chennai, Mysore, Bangalore, Gurgaon, Ranchi, Noida, Indore, Thane, Nagpur, Udupi, Varanasi, Vishakhapatnam, Delhi, Agartala, Lucknow, Kolkata, Hosur and Nashik. We have deliberate on 5 IT technology listed as

- 1. Hadoop,
- 2. Artificial Intelligence,
- 3. Machine Learning,
- 4. Cloud Computing and Python.

Analysis provide as revealed in figure 14, 15 and 16.

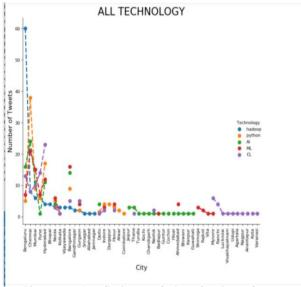


Figure 16: Predictive analytics of twitter data

CONCLUSION

The case take a look at in this studies goals to reveal the power and the significance of actual-time data analytics on social media running facts. Spatial analysis

is beneficial in social media tracking as it permits us to gain an overview of the wider civic view at the back of positive subject matter. In this paper we got analyze public opinion about which Information Technology is trending across India and examine the opinion approximately group finished using tweeter data.

REFERENCES

- Babak Yadranjiaghdam, Seyedfaraz Yasrobi, Nasseh Tabriz, "Developing a Real-timeData Analytics Framework For Twitter Streaming Data," 2017 IEEE 6th International Congress on Big Data, 978-1-5386-1996-4/17
- [2] S. Cha and M. Wachowicz. Developing a real-time data analytics framework using Hadoop. 2015 IEEE International Congress on Big Data, pages 657–660, June 2015
- [3] N. Mohamed, J. Al-jaroodi, Real-Time Big Data Analytics: Applications and Challenges. International Conference on High Performance Computing & Simulation (HPCS), 2014
- [4] B. Yadranjiaghdam, N. Pool, N. Tabrizi, "A Survey on Real-time Big Data Analytics: Applications and Tools," in progress of International Conference on Computational Science and Computational Intelligence, 2016.
- [5] A. Bifet, "Mining Big Data in real time," Informatica, 37(1), 2013, Pages 15 -20.
- [6] D. T. Nguyen and J. E. Jung. Real-time event detection for online behavioral analysis of big social data. Future Generation Computer Systems, 2016.
- J. Zaldumbide, R. O. Sinnott, "Identification and [7] Validation of RealTime Health Events through Social Media," 2015 IEEE International Conference on Data Science and Data Intensive Systems, Pages 9 - 16, doi 10.1109/DSDIS.2015.27
- [8] V. Ta, C. Liu, G.W. Nkabinde, "Big Data Stream Computing in Healthcare Real-Time Analytics", 2016, IEEE International Conference on Cloud Computing and Big Data Analysis, Pages: 37 42, doi: 10.1109/ICCCBDA.2016.7529531
- [9] M. Wachowicz, M.D. Artega, S. Cha, and Y. Bourgeois, "Developing a streaming data processing workflow for querying space-time activities from geotagged tweets" Computers, Environment and Urban Systems Journal. 2015.